


Articles

What are Articles?

The Articles feature provides an integrated and flexible way to create and publish grouped content (pages). Grouped content (what we call 'an article type' may be news about your business, promotional articles or product discovery blogs, etc. Every article page belongs under an article type. And access to an article type is simply a matter of adding a link to a list of its pages (in an 'article list page') through an existing or new navigational or section menu.



What are Articles used for?

The most common use of Articles is to create a space to communicate with customers. Whether it's latest news, blogs or product stories, our article system can help you present and organise fresh content about your business and products offered. Strategic and rich informative content through news, promotional articles and product stories can have positive effects such as:

- nurturing customer relationships and engagement
- improving product discovery
- converting visitors to purchasers
- improving SEO scores.

On this page:

- [What are Articles?](#)
- [What are Articles used for?](#)
- [Articles Features](#)
- [Getting started with Articles](#)
 - [For Administrators](#)
 - [Configure Articles Settings](#)
 - [For Article creators](#)
 - [Create and publish Articles - the basics](#)
- [Advanced article publishing](#)
 - [About article templates](#)
 - [Use zoned article templates](#)
 - [Use custom page for article list page](#)
 - [Use article list feature filters](#)

Latest News

Meet our newest team members!



Fresh site content is engaging and gets users coming back.

 Read Full Article

Say goodbye to shipping charges




Your site can have one page for news, another for blog posts...

 Read Full Article

Tips for protecting your privacy online



The news article summary can go here.


 Read Full Article



You can also take advantage of the structural features of Articles to manage other kinds of content. For example, use it to create [FAQ lists](#) and staff member bios.

Articles Features


- Provides an effortless out-of-the-box solution plus the capacity to customise layout and template structures.
- Allows posted, start and/or expiry dates for each page to be added. Fresh content can be ordered to appear first in the list and old pages are automatically removed from viewing.

 Edit Article - September 2020 News

Options

Cancel



Save & Exit

 Article Details

Edit article information including publish dates



Description *

September 2020 News



 

Posted Date *



17/09/2020

Start Date

Expiry Date

- Turn on/off an article for device type and user group(s).

Getting started with Articles

For Administrators

The Articles feature must be enabled and configured in Settings by the Administrator before articles can be created and published.

[Configure Articles Settings](#)

For Article creators

If you are new to Article publishing, go through the How-to guide to creating and publishing an article and article list with the out-of-the-box template and layout.

[Create and publish Articles - the basics](#)

Advanced article publishing

If you are an article creator, note that the extent you can customise article-related layouts depends on settings configured by your Administrator and site version. You should know how to create standard article and article list pages before customising article templates.

[About article templates](#)

[Use zoned article templates](#)

[Use custom page for article list page](#)

[Use article list feature filters](#)

Link an externally-hosted PDF to an article